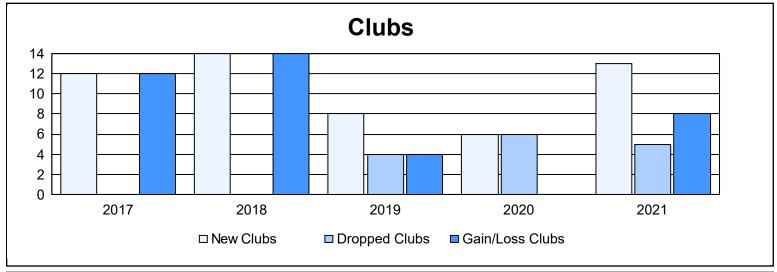
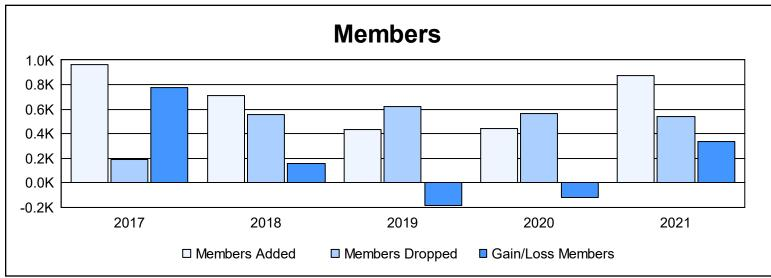
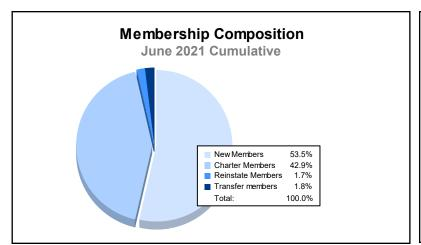
District 320 F

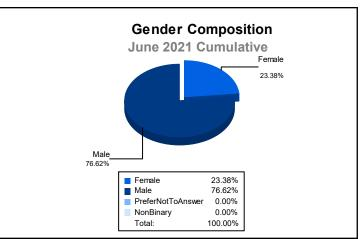
As of June 2021 Cumulative

Year	New Clubs	Dropped Clubs	Gain/ Loss Clubs	New Members	Charter Members	Reinstate Members	Transfer Members	Total Member Added	Total Members Dropped	Gain/ Loss Members
2016-2017	12	0	12	607	333	25	2	967	191	776
2017-2018	14	0	14	350	334	22	3	709	555	154
2018-2019	8	4	4	212	190	27	2	431	619	-188
2019-2020	6	6	0	153	188	33	70	444	562	-118
2020-2021	13	5	8	466	374	15	16	871	536	335
Average	11	3	8	358	284	24	19	684	493	192









MBR0065 Page 2 of 2 5/10/2022 2:55:32AM